

Major Road:BLENKINSOP ROADMinor Road:TATTERSALL DRIVEMunicipality:District of Saanich

File Name: Blenkinsop Road And Tattersall Drive - March 2023.xlsx

 Location #:
 TIN000672

 Count ID:
 2023007

 Date:
 March 1, 2023

Day-of-week: Wednesday

Intersection Type: 4-leg Signalized: Yes

Weather: Partly cloudy, 6°

Vehicle Classification: Car, Trucks, Pedestrian, Bikes

Time of Day	Start	End	Duration
AM	07:30	09:30	02:00
MD	-	-	-
PM	14:00	18:00	04:00
Total	07:30	18:00	06:00

#### **Notes**

#### Comments

### Blenkinsop Road And Tattersall Drive - March... - TMC

Wed Mar 1, 2023

Full Length (7:30 AM-9:30 AM, 2 PM-6 PM)

All Classes (Motorcycles, Lights, Single-Unit Trucks, Articulated Trucks, Buses, Pedestrians, Bicycles on Road,

Bicycles on Crosswalk)

All Movements

ID: 1045635, Location: 48.458901, -123.35092, Site Code:

TIN000672



### McElhanney

Provided by: McElhanney Kamloops 710 Laval Crescent, Kamloops, BC, V2C5P3, CA

Leg Direction	Blenki Southb	nsop Ro	i				Tattersa					Mapley Northb	vood Ro	d			Tatters:						
Time	R		L	U	Арр	Ped*	R	Т	L U	App	Ped*	R	Т	L	U	App Ped		T	L	U	App	Ped*	Int
2023-03-01 7:30AM	40		0	0	92	3		2	0 0	2	0	0	20		0		0 3	0	23	0	26	0	148
7:45AM	66		0	_	125	4		0	1 0	1	2	0	42		0	52	0 9	0	37	0	46	0	224
Hourly Total	106		0	0	217	7		2	1 0	3	2	0	62		0	80	0 12	0	60	0	72	0	372
8:00AM	70		0	0	134	2	_	0	3 0	3	0	0	51		0		0 9	0	72	0	81	0	281
8:15AM	61	95	0	0	156	1	1	1	2 0	4	0	1	57		0		0 18	0	75	0	93	0	324
8:30AM	65		0	0	160	0		0	0 0	2	1	1	61		0	76	0 7	0	47	0	54	0	292
8:45AM	53		0	0	141	1	0	0	0 0	0	1	2	46		0	56	0 8	0	55	0	63	0	260
Hourly Total	249		0	0	591	4		1	5 0	9	2	4	215		0	266	0 42	0	249	0	291	0	1157
9:00AM	57	57	0	0	114	2		0	1 0	2	0	0	41		0		0 6	0	53	0	59	0	220
9:15AM	53		1	0	122	0		0	1 0	4	0	2	33		0		0 12	0	46	0	58	0	222
Hourly Total	110		1	_	236	2	_	0	2 0	6	0	2	74		0	83	0 18	0	99	0	117	0	442
2:00PM	34		0	0	87	2		0	2 0	4	1	0	45		0	54	0 6	0	54	0	60	1	205
2:15PM	33		4	_	85	0	_	1	0 0	2	0	2	60		0	72	0 8	1	57	0	66	0	203
2:30PM	39		0	0	99	0		0	0 0	1	0	1	47		0	56	0 8	0	56	0	64	0	220
2:45PM	65		0	0	133	0	_	2	2 0	4	0	2	68		0	76	0 8	0	58	0	66	0	279
	_		4	0	404	2		3		11	1	5	220		0	258	0 30		225	0	256	1	929
Hourly Total	171		1	0	112		4				1	0						1		0		0	
3:00PM	46				101	1	0	1	0 0	1	0		60		0			1	45	0	61	0	245
3:15PM	42		1	0			0	1		1	1	1	66		0		0 18	0	39		57		
3:30PM	56		0	0	133	5	-	0	0 0	0	0	1	99		0		0 6	0	55	0	61	0	304
3:45PM	56		1	0	126	2	0	1	1 0	2	0	2	61		0	75	0 12	2	45	0	59	1	262
Hourly Total	200		3	0	472	9		3	1 0	4	1	4	286		0		0 51	3	184	0	238	1	1047
4:00PM	48		1		106	1		0	1 0	4	1	1	77		0		0 17	2	67	0	86	0	286
4:15PM	58		1	0	132	6	_	0	1 0	2	0	1	97		0		0 14	0	77	0	91	4	337
4:30PM	39		0	0	122	4		1		2	0	2	75		0	92	0 14	2	90	0	106	0	322
4:45PM	35		1	0	93	1	1	1	1 0	3	0	2	81		0	93	0 13	1	84	0	98	0	287
Hourly Total	180		3		453	12	_	2	3 0	11	1	6	330		0	387	0 58	5	318	0	381	4	1232
5:00PM	50		5	0	114	3		0	2 0	3	0	1	76		0		0 10	0	81	0	91	0	293
5:15PM	27		1		77	2		0	1 0	2	2	0	56		0		0 12	2	69	0	83	2	234
5:30PM	42		0	0	93	0		1	2 0	4	0	1	69		0	75	0 4	2	67	0	73	1	245
5:45PM	26		0	0	63	2		1	1 0	2	1	2	45		0	54	0 8	2	45	0	55	1	174
Hourly Total	145	196	6	0	347	7	3	2	6 0	11	3	4	246	36	0	286	0 34	6	262	0	302	4	946
Total	1161	1542	17	0	2720	43	20	13	22 0	55	10	25	1433	235	0	1693	0 245	15	1397	0	1657	10	6125
% Approach	42.7%	56.7%	0.6%	0%	-	-	36.4%	23.6%	40.0% 0%	-	-	1.5%	84.6%	13.9% 0	%	-	- 14.8%	0.9%	84.3% (	0%	-	-	
% Total	19.0%	25.2%	0.3%	0% 4	44.4%	-	0.3%	0.2%	0.4% 0%	0.9%	-	0.4%	23.4%	3.8% 0	% 2	27.6%	- 4.0%	0.2%	22.8% (	0% 2	27.1%	-	
Motorcycles	0	4	0	0	4	-	0	0	0 0	0	-	0	2	0	0	2	- 3	0	2	0	5	-	11
% Motorcycles	0%	0.3%	0% (	0%	0.1%	-	0%	0%	0% 0%	0%	-	0%	0.1%	0% 0	%	0.1%	- 1.2%	0%	0.1% (	0%	0.3%	-	0.2%
Lights	1147	1508	17	0	2672	-	19	13	22 0	54	-	24	1404	235	0	1663	- 241	15	1379	0	1635	-	6024
% Lights	98.8%	97.8%	100%	0% 9	98.2%	-	95.0%	100%	100% 0%	98.2%	-	96.0%	98.0%	100% 0	% 9	98.2%	- 98.4%	100%	98.7% (	)% <b>S</b>	98.7%	-	98.4%
Single-Unit Trucks	6	13	0	0	19	-	1	0	0 0	1	-	1	12	0	0	13	- 1	0	10	0	11	-	44
% Single-Unit Trucks	0.5%	0.8%	0% (	0%	0.7%	-	5.0%	0%	0% 0%	1.8%	-	4.0%	0.8%	0% 0	%	0.8%	- 0.4%	0%	0.7% (	0%	0.7%		0.7%
Articulated Trucks	0	0	0	0	0	-	0	0	0 0	0	-	0	1	0	0	1	- 0	0	0	0	0		1
% Articulated Trucks	0%	0%	0% (	0%	0%	-	0%	0%	0% 0%	0%	-	0%	0.1%	0% 0	%	0.1%	- 0%	0%	0% (	0%	0%	-	0%
Buses	8	14	0	0	22	-	0	0	0 0	0	-	0	13	0	0	13	- 0	0	6	0	6		41
% Buses	0.7%	0.9%	0% (	0%	0.8%	-	0%	0%	0% 0%	0%	-	0%	0.9%	0% 0	%	0.8%	- 0%	0%	0.4% (	0%	0.4%	-	0.7%
Bicycles on Road	0	3	0	0	3	-	0	0	0 0	0		0	1	0	0	1	- 0	0	0	0	0	-	4
% Bicycles on Road	0%	0.2%	0% (	0%	0.1%	-	0%	0%	0% 0%	0%	-	0%	0.1%	0% 0	%	0.1%	- 0%	0%	0% (	0%	0%		0.1%
Pedestrians	-	-	-	-	-	41	-	-		-	8	-	-	-	-	-	0 -	-	-	-	-	9	
% Pedestrians	-	-	-	-	- 9	95.3%	-	-		-	80.0%	-	-	-	-	-		-	-	-	- S	0.0%	_
Bicycles on Crosswalk	-	-	-	-	-	2	-	-		-	2	-	-	-	-	-	0 -	-	-	-	-	1	
% Bicycles on Crosswalk	-	-	-	-	-	4.7%	-	-		-	20.0%	-	-	-	-	-		-	-	-	- 1	0.0%	_
																						-	

 $<sup>^*\</sup>mbox{Pedestrians}$  and Bicycles on Crosswalk. L: Left, R: Right, T: Thru, U: U-Turn

### Blenkinsop Road And Tattersall Drive -

March... - TMC

Wed Mar 1, 2023

Full Length (7:30 AM-9:30 AM, 2 PM-6 PM) All Classes (Motorcycles, Lights, Single-Unit Trucks, Articulated Trucks, Buses, Pedestrians, Bicycles on Road, Bicycles on Crosswalk)

All Movements

ID: 1045635, Location: 48.458901, -123.35092, Site

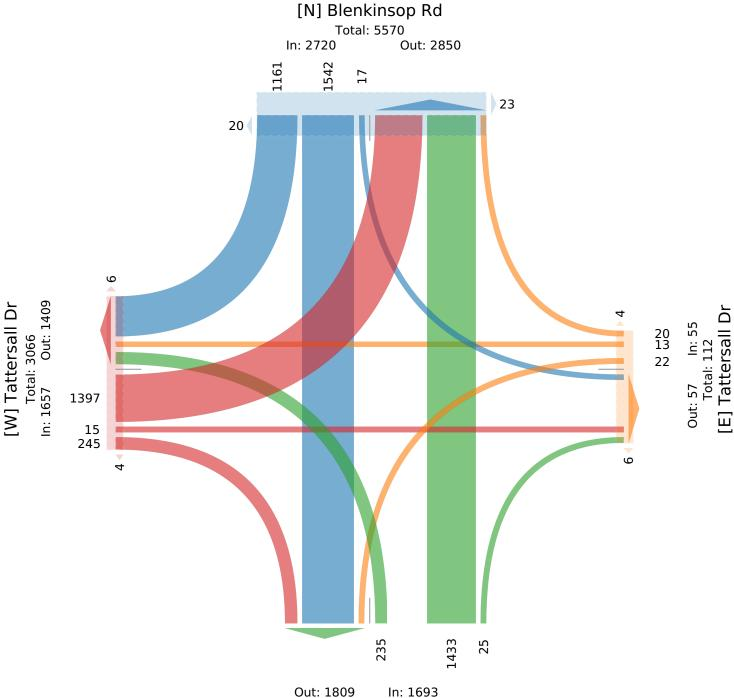
Code: TIN000672



# McElhanney

Provided by: McElhanney Kamloops 710 Laval Crescent, Kamloops, BC, V2C5P3, CA





Total: 3502 [S] Maplewood Rd

### Blenkinsop Road And Tattersall Drive - March... - TMC

Wed Mar 1, 2023 AM Peak (8 AM - 9 AM) All Classes (Motorcycles, Lights, Single-Unit Trucks, Articulated Trucks, Buses, Pedestrians, Bicycles on Road, Bicycles on Crosswalk)

All Movements

ID: 1045635, Location: 48.458901, -123.35092, Site

Code: TIN000672



## McElhanney

Provided by: McElhanney Kamloops 710 Laval Crescent, Kamloops, BC, V2C5P3, CA

Leg	Blenkir	nsop Ro	i				Tattersa	all Dr					Maple	wood F	Rd				Tattersa	ıll D	)r				
Direction	Southb	ound					Westbo	und					Northb	ound					Eastbou	ınd					
Time	R	T	L	U	App	Ped*	R	Т	L	U	App	Ped*	R	Т	L	U	App I	Ped*	R	Т	L	U	App P	ed*	Int
2023-03-01 8:00AM	70	64	0	0	134	2	0	0	3	0	3	0	0	51	12	0	63	0	9	0	72	0	81	0	281
8:15AM	61	95	0	0	156	1	1	1	2	0	4	0	1	57	13	0	71	0	18	0	75	0	93	0	324
8:30AM	65	95	0	0	160	0	2	0	0	0	2	1	1	61	14	0	76	0	7	0	47	0	54	0	292
8:45AM	53	88	0	0	141	1	0	0	0	0	0	1	2	46	8	0	56	0	8	0	55	0	63	0	260
Total	249	342	0	0	591	4	3	1	5	0	9	2	4	215	47	0	266	0	42	0	249	0	291	0	1157
% Approach	42.1%	57.9%	0%	0%	-	-	33.3%	11.1%	55.6% (	)%	-	-	1.5%	80.8%	17.7% (	)%	-	-	14.4% (	)% 8	85.6%	0%	-	-	-
% Total	21.5%	29.6%	0%	0% 5	51.1%	-	0.3%	0.1%	0.4% (	)%	0.8%	-	0.3%	18.6%	4.1% (	)% 2	23.0%	-	3.6% (	)% :	21.5%	0% <b>2</b> !	5.2%	-	-
PHF	0.889	0.897	-	-	0.922	-	0.375	0.250	0.417	- (	0.563	-	0.500	0.877	0.839	-	0.872	-	0.583	-	0.830	- 0	.782	-	0.891
Motorcycles	0	0	0	0	0	-	0	0	0	0	0	-	0	0	0	0	0	-	0	0	0	0	0	-	0
% Motorcycles	0%	0%	0%	0%	0%	-	0%	0%	0% 0	)%	0%	-	0%	0%	0% (	)%	0%	-	0% (	0%	0%	0%	0%	-	0%
Lights	244	335	0	0	579	-	3	1	5	0	9	-	4	209	47	0	260	-	42	0	245	0	287	-	1135
% Lights	98.0%	98.0%	0%	0% 9	98.0%	-	100%	100%	100% 0	)% :	100%	-	100%	97.2%	100% (	)% 9	97.7%	-	100% (	0% 9	98.4%	0% <b>9</b> 8	8.6%	-	98.1%
Single-Unit Trucks	1	5	0	0	6	-	0	0	0	0	0	-	0	3	0	0	3	-	0	0	3	0	3	-	12
% Single-Unit Trucks	0.4%	1.5%	0%	0%	1.0%	-	0%	0%	0% 0	)%	0%	-	0%	1.4%	0% (	0%	1.1%	-	0% (	0%	1.2%	0% :	1.0%	-	1.0%
Articulated Trucks	0	0	0	0	0	-	0	0	0	0	0	-	0	0	0	0	0	-	0	0	0	0	0	-	0
% Articulated Trucks	0%	0%	0%	0%	0%	-	0%	0%	0% 0	)%	0%	-	0%	0%	0% (	0%	0%	-	0% (	0%	0%	0%	0%	-	0%
Buses	4	1	0	0	5	-	0	0	0	0	0	-	0	2	0	0	2	-	0	0	1	0	1	-	8
% Buses	1.6%	0.3%	0%	0%	0.8%	-	0%	0%	0% 0	)%	0%	-	0%	0.9%	0% (	)%	0.8%	-	0% (	0%	0.4%	0% (	0.3%	-	0.7%
Bicycles on Road	0	1	0	0	1	-	0	0	0	0	0	-	0	1	0	0	1	-	0	0	0	0	0	-	2
% Bicycles on Road	0%	0.3%	0%	0%	0.2%	-	0%	0%	0% 0	)%	0%	-	0%	0.5%	0% (	0%	0.4%	-	0% (	0%	0%	0%	0%	-	0.2%
Pedestrians	-	-	-	-	-	3	-	-	-	-	-	1	-	-	-	-	-	0	-	-	-	-	-	0	
% Pedestrians	-	-	-	-	-	75.0%	-	-	-	-		50.0%	-	-	-	-	-	-	-	-	-	-	-	-	-
Bicycles on Crosswalk	-	-	-	-		1	-	-		-	-	1	-	-	-	-	-	0	-	-	-	-	-	0	
% Bicycles on Crosswalk	-	-	-	-	- 1	25.0%	-	-	-	-		50.0%	-	-	-	-	-	-	-	-	-	-	-	-	-

<sup>\*</sup>Pedestrians and Bicycles on Crosswalk. L: Left, R: Right, T: Thru, U: U-Turn

### Blenkinsop Road And Tattersall Drive -

March... - TMC

Wed Mar 1, 2023

AM Peak (8 AM - 9 AM)

All Classes (Motorcycles, Lights, Single-Unit Trucks, Articulated Trucks, Buses, Pedestrians, Bicycles on Road, Bicycles on Crosswalk)

All Movements

ID: 1045635, Location: 48.458901, -123.35092, Site

Code: TIN000672

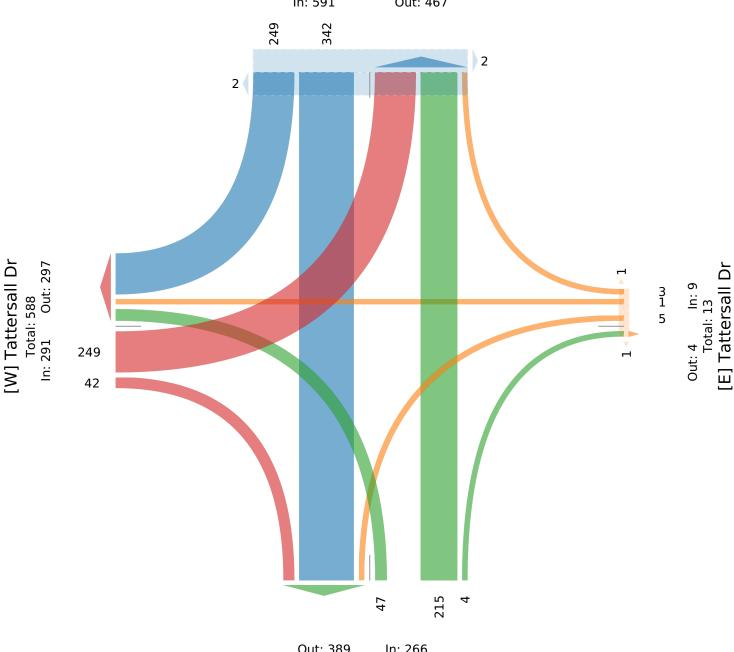


# McElhanney

Provided by: McElhanney Kamloops 710 Laval Crescent, Kamloops, BC, V2C5P3, CA



Total: 1058 In: 591 Out: 467



Out: 389 In: 266 Total: 655

[S] Maplewood Rd

### Blenkinsop Road And Tattersall Drive - March... - TMC

Wed Mar 1, 2023

PM Peak (4:15 PM - 5:15 PM) - Overall Peak Hour All Classes (Motorcycles, Lights, Single-Unit Trucks, Articulated Trucks, Buses, Pedestrians, Bicycles on Road, Bicycles on Crosswalk)

All Movements

ID: 1045635, Location: 48.458901, -123.35092, Site Code:

TIN000672



## **McElhanney**

Provided by: McElhanney Kamloops 710 Laval Crescent, Kamloops, BC, V2C5P3, CA

Leg	Blenkii	•	l				Tatters							wood R	ld				Tattersa						
Direction	Southb	ound					Westbo	und					Northb	ound					Eastbou	nd					
Time	R	T	L	U	App	Ped*	R	T	L	U	App P	ed*	R	T	L	U	App P	ed*	R	T	L	U	App	Ped*	Int
2023-03-01 4:15PM	58	73	1	0	132	6	1	0	1	0	2	0	1	97	14	0	112	0	14	0	77	0	91	4	33
4:30PM	39	83	0	0	122	4	1	1	0	0	2	0	2	75	15	0	92	0	14	2	90	0	106	0	322
4:45PM	35	57	1	0	93	1	1	1	1	0	3	0	2	81	10	0	93	0	13	1	84	0	98	0	28
5:00PM	50	59	5	0	114	3	1	0	2	0	3	0	1	76	8	0	85	0	10	0	81	0	91	0	293
Total	182	272	7	0	461	14	4	2	4	0	10	0	6	329	47	0	382	0	51	3	332	0	386	4	123
% Approach	39.5%	59.0%	1.5%	0%	-	-	40.0%	20.0%	40.0%	)%	-	-	1.6%	86.1%	12.3% (	%	-	-	13.2%	0.8%	86.0%	0%	-	-	
% Total	14.7%	22.0%	0.6%	0%:	37.2%	-	0.3%	0.2%	0.3%	)%	0.8%	-	0.5%	26.6%	3.8% (	% 3	0.8%	-	4.1%	0.2%	26.8%	0% <b>3</b>	31.2%	-	
PHF	0.784	0.819	0.350	-	0.873	-	1.000	0.500	0.500	- (	0.833	-	0.750	0.848	0.783	- (	0.853	-	0.911 (	).375	0.922	- (	0.910	-	0.919
Motorcycles	0	1	0	0	1	-	0	0	0	0	0	-	0	0	0	0	0	-	0	0	0	0	0	-	
% Motorcycles	0%	0.4%	0%	0%	0.2%	-	0%	0%	0% (	)%	0%	-	0%	0%	0% 0	%	0%	-	0%	0%	0%	0%	0%	-	0.19
Lights	181	269	7	0	457	-	4	2	4	0	10	-	6	326	47	0	379	-	51	3	328	0	382	-	122
% Lights	99.5%	98.9%	100%	0% 9	99.1%	-	100%	100%	100%	)%:	100%	-	100%	99.1%	100% (	% 9	9.2%	-	100% 1	100%	98.8%	0% <b>9</b>	9.0%	-	99.1%
Single-Unit Trucks	1	1	0	0	2	-	0	0	0	0	0	-	0	0	0	0	0	-	0	0	3	0	3	-	
% Single-Unit Trucks	0.5%	0.4%	0%	0%	0.4%	-	0%	0%	0% (	)%	0%	-	0%	0%	0% 0	%	0%	-	0%	0%	0.9%	0%	0.8%	-	0.49
Articulated Trucks	0	0	0	0	0	-	0	0	0	0	0	-	0	0	0	0	0	-	0	0	0	0	0	-	(
% Articulated Trucks	0%	0%	0%	0%	0%	-	0%	0%	0% (	)%	0%	-	0%	0%	0% 0	%	0%	-	0%	0%	0%	0%	0%	-	09
Buses	0	1	0	0	1	-	0	0	0	0	0	-	0	3	0	0	3	-	0	0	1	0	1	-	
% Buses	0%	0.4%	0%	0%	0.2%	-	0%	0%	0% (	)%	0%	-	0%	0.9%	0% 0	%	0.8%	-	0%	0%	0.3%	0%	0.3%	-	0.4%
Bicycles on Road	0	0	0	0	0	-	0	0	0	0	0	-	0	0	0	0	0	-	0	0	0	0	0	-	(
% Bicycles on Road	0%	0%	0%	0%	0%	-	0%	0%	0% (	)%	0%	-	0%	0%	0% 0	%	0%	-	0%	0%	0%	0%	0%	-	09
Pedestrians	-	-	-	-	-	14	-	-	-	-	-	0	-	-	-	-	-	0	-	-	-	-	-	4	
% Pedestrians	-	-	-	-	-	100%	-	-	-	-	-	-	-	-	-	-	-	-	_	-	-	-	- :	100%	
Bicycles on Crosswalk	-	-	-	-	-	0	-	-	-	-	-	0	-	-	-	-	-	0	-	-	-	-	-	0	
% Bicycles on Crosswalk	-	-	-	-	-	0%	-	-	-	-	-	-	-	-	-	-	-	-	-	-	-	-	-	0%	

<sup>\*</sup>Pedestrians and Bicycles on Crosswalk. L: Left, R: Right, T: Thru, U: U-Turn

#### Blenkinsop Road And Tattersall Drive -

March... - TMC

Wed Mar 1, 2023

PM Peak (4:15 PM - 5:15 PM) - Overall Peak Hour All Classes (Motorcycles, Lights, Single-Unit Trucks, Articulated Trucks, Buses, Pedestrians, Bicycles on Road, Bicycles on Crosswalk) All Movements

ID: 1045635, Location: 48.458901, -123.35092, Site

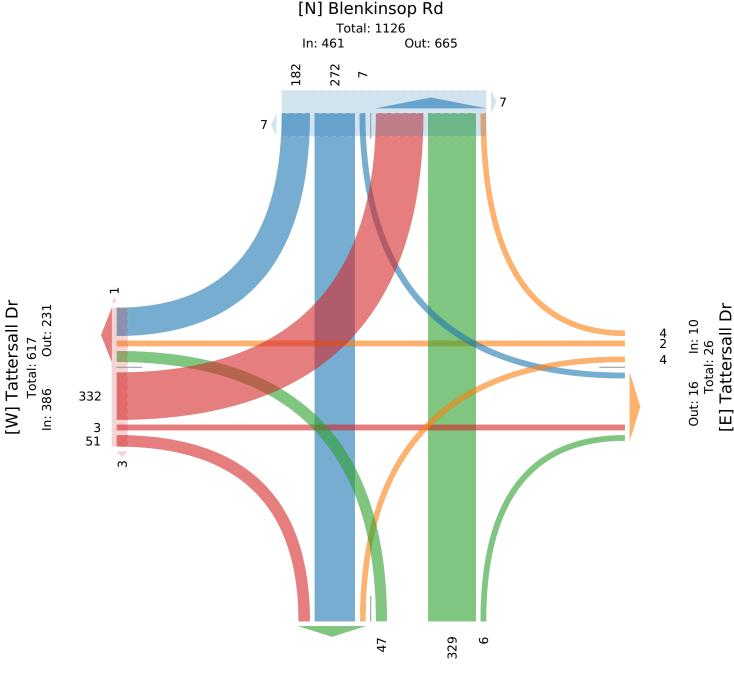
Code: TIN000672



# McElhanney

Provided by: McElhanney Kamloops 710 Laval Crescent, Kamloops, BC, V2C5P3, CA





Out: 327 In: 382 Total: 709 [S] Maplewood Rd